High Performance 2D Measurement System LINEAR HEIGHT



Bulletin No. 2104

World's best-in-class accuracy 2D measurement system
A sophisticated height gage offering exceptional accuracy of (1.1+0.6L/600)µm*

(* L = measured height in mm)



Specifications

Туре		LH600E	LH600EG
Order No.		518-351A-21	518-352A-21
Measuring range (Stroke)		0 - 972mm (600mm) 0 to 38" (24")	
Resolution		0.0001/0.001/0.01/0.1mm (selectable) .000001/.00001/.0001/.001 "(selectable)	
Accuracy (at 20°C)	Indication accuracy*1	(1.1 + 0.6L/600)µm, L = Measured length (mm)	
	Repeatability*1	Plane: 0.4μm (2σ), Hole: 0.9μm (2σ)	
	Perpendicularity (forward and backward)*2	5µm (after compensation)	
	Straightness (forward and backward)*2	4µm (mechanical accuracy)	
Guiding method		Roller bearing	
Driving method		Motor-driven (5,10,15,20,25,30,40mm/s: 7 steps)/Manual	
Scale unit		Reflective-type linear encoder	
Measuring force		1N (automatic constant-force function)	
Balancing method		Counter weight balance	
Main unit moving mode		Full-floating(moving) / Semi-floating(measuring) air bearing	
Air source		Built-in compressor	
Monitor		5.7 inch COLOR TFT LCD (320 x 240 dots, with LED backlight)	
Max. number of programs		50	
Max. number of measured data		60,000 (Max. number of data is 30,000 / one program)	
Power supply		AC adapter / Battery (Ni-MH)	
Battery endurance	Operating*3	Approx. 5 hours (compressor duty cycle 25% max.)	
	Standby*3	Approx. 10 hours	
Battery charging time		Approx. 3 hours (usable during charge)	
Dimensions (WxDxH)		237x448x1013mm	247x448x1013mm
Mass		24kg	24.5kg
Operating temperature range		5 – 40°C/ 20 – 80% RH (without condensation)	

- *1 Guaranteed when using the standard eccentric ϕ 5 probe
- *2 Guaranteed when using the Lever Head (MLH-521), Mu-Checker (M-511). Perpendicularity for horizontal direction is not defined. If the workpiece is cylindrical, measurement error may be observed.
- *3 Optional large-capacity battery pack (12AAF675) for longer battery-powered operation (8 hours when operated and 16 hours on standby).
 *4 Mitutoyo does not guarantee the operation of all commercial USB memories except for the following.
- *4 Mitutoyo does not guarantee the operation of all commercial USB memories except for the following. Mitutoyo recommends those USB memories made by SanDisk Corporation or IO DATA DEVICE, INC. and that meet the following requirements.
 - Those that are not compliant with USB3.0
 - Those that have no security function such as encryption and fingerprint authentication
- Those that have no write-protect switch function
- It is recommended to use the Linear Height on a surface plate of high flatness accuracy.

Dimensions Unit: mm (inch) 101 83.68)

82.5

(3.25'')

Standard accessories

5-step probe

(9.33")

- · Ball-diameter corrected block
- Auxiliary weight (2pcs.)

- Battery pack
- · AC adapter

10

(.39")

· Power cable for AC adapter

(2.68")

- · Clear cover
- · Carrying handle
- Cap

288

(11.34")

- Hex wrench
- Manual set
- Inspection certificate

Note: All information regarding our products, and in particular the illustrations, drawings, dimensional and performance data contained in this printed matter as well as other technical data are to be regarded as approximate average values. We therefore reserve the right to make changes to the corresponding designs. The stated standards, similar technical regulations, descriptions and illustrations of the products were valid at the time of printing. In addition, the latest applicable version of our General Trading Conditions will apply. Only quotations submitted by ourselves may be regarded as definitive.

Mitutoyo products are subject to US Export Administration Regulations (EAR). Re-export or relocation of Mitutoyo products may require prior approval by an appropriate governing authority.

Trademarks and Registrations

Designations used by companies to distinguish their products are often claimed as trademarks. In all instances where Mitutoyo America Corporation is aware of a claim, the product names appear in initial capital or all capital letters. The appropriate companies should be contacted for more complete trademark and registration information.

We reserve the right to change specifications and prices without notice.

Coordinate Measuring Machines Vision Measuring Systems Form Measurement Optical Measuring Sensor Systems Test Equipment and Seismometers Digital Scale and DRO Systems Small Tool Instruments and Data Management

Willrich Precision Ph: 866-945-5742 email: sales@willrich.com

M³Solution Centers

(Corporate Headquarters)

Westford, Massachusetts Huntersville, North Carolina Mason, Ohio Plymouth, Michigan City of Industry, California

Birmingham, Alabama



World's Best Accuracy High Performance 2D New Linear Height Series LH-600E/EG *As of July 2012.

feature 1

World-class accuracy

Achieved accuracy: (1.1 + 0.6L/600) μm

Best-in-class accuracy has been achieved by using a high-accuracy scale unit and high-accuracy guiding mechanism manufactured in our dedicated scale plant.

Displacement accuracy when measuring a height of 600mm: 1.7 μm

feature 2

Superior ease of operation

Easy operation with a single touch of a key

Each frequently-used measurement type is initiated by one dedicated icon-type command key.

Even a novice can immediately start measurement without instruction.

Color TFT LCD

This has improved legibility and operability.

Unlimited USB memory

Compatible models support more than 2 GB of USB memory.

High-accuracy air suspension assists measuring

The Linear Height can move without friction over a surface plate using an air bearing incorporated in the base, powered by the small built-in compressor.

A semi-floating mode is also provided that allows measurement with the gage barely floating with no influence on the measuring accuracy.

This mode is effective in operations such as scanning measurement of a hole or shaft on a large workpiece and displacement measurements performed while moving the gage.

Additionally, the power grip model (518-352A-21 LH600EG) has improved handling operability.

feature 3

Numerous functions and options

Powerful measurement/calculation functions (See page 4 for details.)

Numerous types of measurement such as displacement/ straightness/squareness are possible in addition to basic measurement functions including height and circle measurement. This gage is also equipped with the 2D measurement function, tolerance judgment function, and others.

Standardization of measuring procedures

Teaching the gage a series of measuring operations for a workpiece is possible (Repeat function). This function is very effective when measuring large batches of workpieces. Upon execution of the Repeat function, the probe automatically moves to the next measurement position (height). If an operation procedure manual is available, measurement can be standardized.

Supporting quality control with statistical processing functions

GO/NG judgment is performed real-time on measured data. Up to 60,000 pieces of data can be stored in the database, on which can be performed various statistical calculations such as average, standard deviation and process capability. Quality control is also supported by graphic display of histograms.

Highly capable data processing unit

The high-performance CPU supports future software upgrading. Measurement results are output in CSV format, thus allowing users to reuse those results with their own software.

Versatile external interfaces

A printer interface is provided, which is installed in the main unit to connect a thermal printer or Letter-size printer.

The USB interface allows a USB memory to back up and restore part programs and measured data that have been stored.

Moreover, the RS-232C interface can output measurement results to an external device such as a PLC.

Numerous optional probes

This gage is provided with various types of probes and interchangeable styli flexibly compatible with complicated workpiece profiles and various measurement features.

Mitutoyo's lineup of options offers various interchangeable styli for ø5 ball probes, depth probes, dial indicator holders, etc.

The optional probes extend their flexibility with an M2/M3 threaded shank that allows various CMM styli to be attached.

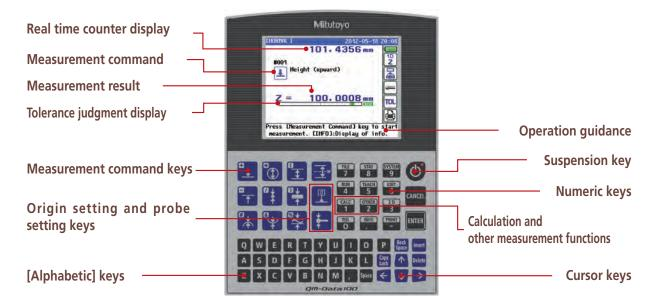


Measurement System*



Functions

The touch of a single key automatically runs the instrument until the last result is displayed. This eliminates the need to execute key operations at each step in the measurement process, allowing you to concentrate 100% on workpiece inspection.



Single-touch Basic functions



Measures the height of an upward-facing surface.



Measures the height of a downward-facing surface.



Measures the maximum height of a downward or upward-facing surface.



Performs calculation, including angle.



Measures the diameter and center of a hole.



Measures the diameter and center of a shaft.



Measures the minimum height of a downward or upward-facing surface.



Displays a comment when operations are paused, measures the position of a hole with a tapered probe, inputs measurement from a Digimatic measuring instrument and measures perpendicularity.



Measures the width and center of an inner diameter.



Measures the width and center of an outer diameter.



Measures the difference between maximum height and minimum height of an upward or downward facing surface.



Suspends or resumes system operation.



Measures the width and center position between two elements.



Sets the ABS origin (absolute reference origin) or INC origin (incremental origin defined by the user), switches between ABS/INC origins and sets the offset ABS



Sets the probe type, measures the probe diameter, inputs the probe diameter, saves the probe, loads the probe and shifts the probe position.

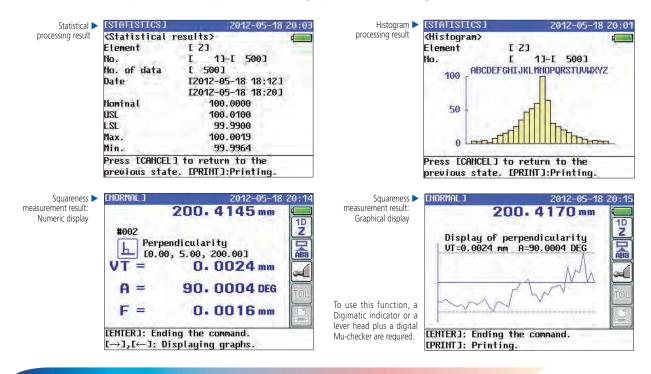
Other functions

2D measurement	2D origin setting, XYY axis setting, Element recall, Polar coordinate recall, Coordinate distance calculation, 2D distance calculation, 2 elements intersection-and calculation, 3 elements intersection-angle calculation, Pitch-circle calculation		
Tolerance judgment function	Tolerance judgment function Tolerance/nominal value setting, Tolerance judgment result output, Warning functions		
User-support functions Switching resolution, Power saving function, Switchable measurement speed, Semi-floating measurement			
Part-program functions	Creating/editing/executing a part program		
Statistical processing functions	Basic statistical processing, Histogram		
Accuracy-compensation functions	Temperature compensation, Scale factor		



Screen display examples

The measurement operation is supported with graphics on the large LCD.



Printer output examples

A thermal printer that can be attached to the Linear Height main unit is available as an optional accessory.

2006-10-01 11:20

- GO

0.0003 HNS

-1+-1 00

L Tel.

-0.0100

-0.0100

-0.0200

-0 0200

-0 0300

-0.0100

0,0100

0 0100


6. 6200

0 0200

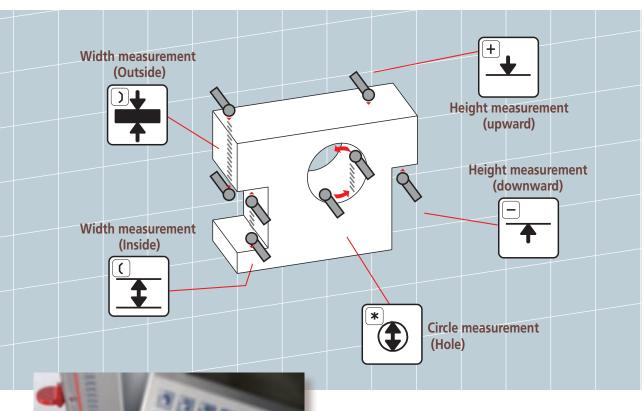
0.0300

0.0100

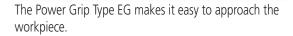
Result data can also be output to a commercial letter-size printer.



Frequently used measurements



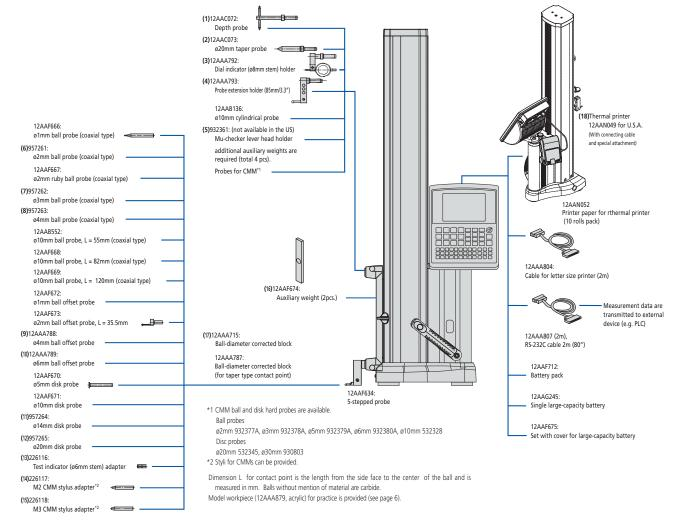








Optional Accessories



Many kinds of optional probes enable many types of measurement



A choice of peripherals expand functionality



(18) Thermal printer